
## **SCHAEFFLER**

We pioneer motion

## **Inductive Heating Devices**

for environmentally-friendly and safe mounting



## Induction heating

Magnetic temperature sensor

Induction heating is a fast and controlled heating method. In contrast to traditional heating methods, such as furnaces, oil baths, and gas burners, it is the most advanced and simultaneously environmentally friendly form of induction heating.

Moreover, this method is much better able to overcome the challenges of heating processes when it comes to precision, energy efficiency, safety, and cost.

## A proven technique

Bearing manufacturers consider induction heating to be the best method for mounting bearings. It prevents unnecessary damage and maintains the original bearing lubrication. Along with these benefits, induction heating also extends the life span of bearings and other workpieces.

## Typical applications

- Complete bearings or other ring-shaped ferromagnetic steel parts, including toothed wheels, couplings, bushings
- Inner rings of cylindrical roller bearings or needle bearings

Traditional heating methods are not very environmentally friendly and unsafe

## Broad portfolio – BASIC and SMART

# Install workpieces quickly and safely

Schaeffler's inductive heating devices allow for quick and controlled heating of workpieces of various types. They are suitable for all sectors or industries

Schaeffler's portfolio includes two models and thus meets maintenance requirements. With the two series BASIC and SMART for workpieces weighing up to 1,600kg, a broad portfolio is available to customers depending on their needs and requirements.

All HEATERs ensure even, controlled heating and a constantly good mounting quality. The workpieces are heated gently and always demagnetized automatically upon heating. Energy-efficient heating and short assembly times also help reduce operating costs.



Different workpieces up to 1600 kg can be heated with the <code>HEATERS</code>

# Ledge U-shaped iron core Secondary coil, a roller bearing in this case Primary coil

#### Electromagnetic field

## Operating principle of inductive heating devices

The primary coil generates an electromagnetic alternating field. This electromagnetic alternating field is transferred to the secondary coil via the iron core. A high induction current with low voltage is induced in the secondary coil. The induction current rapidly heats the workpiece. Non-ferromagnetic parts and the heating device itself remain cold.

An electromagnetic field is formed during heating. The field remains in place after the heating process stops, while the workpiece is demagnetized (max. 5 seconds).

## **HEATER-BASIC**

## for safe heating with time and temperature control

The robust HEATER-BASICs ensure safe and controlled heating of workpieces. The environmentally friendly induction heating prevents damage to the workpieces.



## Heating methods

#### • Temperature mode

- For controlled heating to the desired temperature.
- Time mode
- For serial heating without temperature sensors,
- when the necessary heating time is known.



#### Induction heating

An inductive heating device generates a strong electromagnetic field and, in doing so, heats a ferromagnetic workpiece. The heating process causes the workpiece to expand, which makes it easier to mount.



- Environmentally friendlyand energy-efficient heating
   method
- Controlled heating for constantly good mounting quality
- More safety for both operator and workpiece
- Prevents bearing damage
- Preserves original bearing lubrication
- Easy to operate

#### Features at a glance

- Operating modes: time or temperature control
- Robust design with membrane keyboard
- For workpieces of up to 1,600 kg
- For rolling bearings, toothed wheels, couplings, bushings, inner rings of needle and cylindrical roller



Robust design with membrane keyboard







 $\label{thm:conditional} \textit{Heat-resistant gloves included in delivery scope}$ 

## **HEATER-SMART**

## With log function for documentation and Delta-T control

HEATER SMART ensures even and controlled heating. Its log function provides profound documentation. Thanks to its Delta-T control, the HEATER SMART is especially suitable for bearings with low radial clearance. The environmentally friendly induction heating preserves the workpieces.





## Heating methods

#### • Temperature mode

- For controlled heating to the desired temperature.
- Time mod
- For serial heating without temperature sensors, when the necessary heating time is known.

#### • Time or temperature mode

- For controlled heating to the desired temperature or duration.
- Temperature and speed mode
- For controlled heating with the maximum temperature gradient per unit of time, for example 40 °C per minute.


#### Benefits at a glance

- Environmentally friendly and energy-efficient heating method
- Consistent, controlled heating
- Safe heating of roller bearings with reduced bearing clearance
- Documentation of the heating process
- Intuitive operation via touch screen
- Prevents bearing damage
- Conserves original bearing lubrication

#### • Easy to operate

#### Features at a glance

- Operating modes: time, temperature, temperature and time mode, temperature and speed mode
- With two temperature sensors for delta T control (temperature measuring on inner and outer bearing ring)
- For workpieces up to 1,600 kg
- For rolling bearings, toothed wheels, couplings, bushings, inner rings of needle and cylindrical roller



Detailed documentation





Easy to operate

Intuitive touch screen operation

## **HEATER-BASIC**

for workpieces up to 1600 kg



















Heater-BASIC	HEATER20-BASIC	HEATER50-BASIC	HEATER100-BASIC	HEATER150-BASIC	HEATER200-BASIC
Frequency	50 – 60 Hz	50 – 60 Hz	50 – 60 Hz	50 – 60 Hz	50 – 60 Hz
Temperature measurement			Single		
Modes		Tiı	me or temperature regu	lation	
Weight in kg	21	21	31	52	52
Max. temperature	150 °C / 302 °F	240 °C / 464 °F	240 °C / 464 °F	240 °C / 464 °F	240 °C / 464 °F
Max. bearing weight in kg	20	50	100	150	200
Max. OD Ø mm	240	400	500	600	600
Pole spacing in mm	120	120	180	210	210
Pole height in mm	135	130	185	205	205
Pole surface area in mm	40 x 40	40 x 50	50 x 50	70 x 80	70 x 80
Dimensions in mm (L x W x H)	460 x 240 x 280	600 x 226 x 272	702 x 256 x 392	788 x 315 x 456	788 x 315 x 456

HEATER400-BASIC	HEATER600-BASIC	HEATER800-BASIC	HEATER1600-BASIC
50 – 60 Hz			

		Single	
	Time or	temperature regulation	
150	170	250	720
240 °C / 464 °F	240 °C / 464 °F	240 °C / 464 °F	240 °C / 464 °F
400	600	800	1600
850	1050	1150	1700
320	400	430	710
305	315	515	780
80 x 100	90 x 110	180 x 180	230 x 230
1214 x 560 x 990	1344 x 560 x 990	1080 x 650 x 955 1080 x 650 x 1025*	1520 x 750 x1415 1520 x 750 x 1485*

## Power supply

Туре	Туре	Volt/Ampere	Power (KVA)	Certification
	HEATER20-BASIC-230V	230V/10A	2.3	CE
HEATER20-BASIC	HEATER20-BASIC-120V-US	120V/10A	1.2	QPS
	HEATER20-BASIC-240V-US	240V/5A	1.2	QPS
	HEATER50-BASIC-230V	230V/13A	3	CE
HEATER50-BASIC	HEATER50-BASIC-120V-US	120V/13A	1.5	QPS
	HEATER50-BASIC-240V-US	240V/13A	3.2	QPS
	HEATER100-BASIC-230V	230V/16A	3.7	CE
HEATER100-BASIC	HEATER100-BASIC-120V-US	120V/15A	1.8	QPS
	HEATER100-BASIC-240V-US	240V/15A	3.6	QPS
LICATEDA CA DA CIC	HEATER150-BASIC-230V	230V/16A	3.7	CE
HEATER150-BASIC	HEATER150-BASIC-240V-US	240V/16A	3.8	QPS
	HEATER200-BASIC-400V	2 ~ 400V/20A	8	CE
	HEATER200-BASIC-450V	2 ~ 450V/16A	7.2	CE
HEATER200-BASIC	HEATER200-BASIC-500V	2 ~ 500V/16A	8	CE
	HEATER200-BASIC-480V-US	2 ~ 480V/16A	7.7	QPS
	HEATER200-BASIC-600V-US	2 ~ 600V/14A	8.4	QPS

Туре	Туре	Volt/Ampere	Power (KVA)	Certification
	HEATER400-BASIC-480V-US	2 ~ 480V/24A	12	QPS
	HEATER400-BASIC-600V-US	2 ~ 600V/20A	12	QPS
HEATER400-BASIC	HEATER400-BASIC-400V	2 ~ 400V/30A	12	CE
	HEATER400-BASIC-450V	2 ~ 450V/25A	12	CE
	HEATER400-BASIC-500V	2 ~ 500V/24A	12	CE
	HEATER600-BASIC-480V-US	2 ~ 480V/36A	18	QPS
HEATER600-BASIC	HEATER600-BASIC-400V	2 ~ 400V/45A	18	CE
	HEATER600-BASIC-450V	2 ~ 450V/40A	18	CE
	HEATER600-BASIC-500V	2 ~ 500V/36A	18	CE
	HEATER800-BASIC-480V-US	2 ~ 480V/48A	24	QPS
	HEATER800-BASIC-600V-US	2 ~ 600V/40A	24	QPS
HEATER800-BASIC	HEATER800-BASIC-400V	2 ~ 400V/60A	24	CE
	HEATER800-BASIC-450V	2 ~ 450V/50A	24	CE
	HEATER800-BASIC-500V	2 ~ 500V/48A	24	CE
	HEATER1600-BASIC-480V-US	2 ~ 480V/80A	40	QPS
	HEATER1600-BASIC-600V-US	2 ~ 600V/65A	40	QPS
HEATER1600-BASIC	HEATER1600-BASIC-400V	2 ~ 400V/100A	40	CE
	HEATER1600-BASIC-450V	2 ~ 450V/80A	40	CE
	HEATER1600-BASIC-500V	2 ~ 500V/80A	40	CE

## **HEATER-SMART**

## for workpieces up to 1600 kg

















Heater-SMART	HEATER50-SMART	HEATER100-SMART	HEATER150-SMART	HEATER200-SMART
Frequency	50 – 60 Hz	50 – 60 Hz	50 – 60 Hz	50 – 60 Hz
Temperature measurement		Dual, ΔT measure	ement, log function	
Modes	Time, temperature, temperature or time, temperature & speed			
Weight in kg	21	31	52	56
Max. temperature	240 °C / 464 °F	240 °C / 464 °F	240 °C / 464 °F	240 °C / 464 °F
Max. bearing weight in kg	50	100	150	200
Max. OD Ø mm	400	500	600	600
Pole spacing in mm	120	180	210	210
Pole height in mm	130	185	205	205
Pole surface area in mm	40 x 50	50 x 50	70 x 80	70 x 80
Dimensions in mm (L x W x H)	600 x 226 x 272	702 x 256 x 392	788 x 315 x 456	788 x 315 x 456

HEATER400-SMART	HEATER600-SMART	HEATER800-SMART	HEATER1600-SMART
50 – 60 Hz			

	Dual, ΔT n	neasurement, log function	
	Time, temperature, ten	nperature or time, temperature & sp	eed
150	170	250	720
240 °C / 464 °F	240 °C / 464 °F	240 °C / 464 °F	240 °C / 464 °F
400	600	800	1600
850	1050	1150	1700
320	400	430	710
305	315	515	780
80 x 100	90 x 110	180 x 180	230 x 230
1214 x 560 x 990	1344 x 560 x 990	1080 x 650 x 955 1080 x6 50 x 1025*	1520 x 750 x1415 1520 x 750 x 1485*

## Power supply

Туре	Туре	Volt/Ampere	Power (KVA)	Certification
	HEATER50-SMART-230V	230V/13A	3	CE
HEATER50-SMART	HEATER50-SMART-120V-US	120V/13A	1.5	QPS
	HEATER50-SMART-240V-US	240V/13A	3.2	QPS
HEATER100-SMART	HEATER100-SMART-230V	230V/16A	3.7	CE
	HEATER100-SMART-120V-US	120V/15A	1.8	QPS
	HEATER100-SMART-240V-US	240V/15A	3.6	QPS
LIEATEDA EO CMADT	HEATER150-SMART-230V	230V/16A	3.7	CE
HEATER150-SMART	HEATER150-SMART-240V-US	240V/16A	3.8	QPS
	HEATER200-SMART-400V	2 ~ 400V/20A	8	CE
	HEATER200-SMART-450V	2 ~ 450V/16A	7.2	CE
HEATER200-SMART	HEATER200-SMART-500V	2 ~ 500V/16A	8	CE
	HEATER200-SMART-480V-US	2 ~ 480V/16A	7.7	QPS
	HEATER200-SMART-600V-US	2 ~ 600V/14A	8.4	QPS

Туре	Туре	Volt/Ampere	Power (KVA)	Certification
	HEATER400-SMART-480V-US	2 ~ 480V/24A	12	QPS
	HEATER400-SMART-600V-US	2 ~ 600V/20A	12	QPS
HEATER400-SMART	HEATER400-SMART-400V	2 ~ 400V/30A	12	CE
	HEATER400-SMART-450V	2 ~ 450V/25A	12	CE
	HEATER400-SMART-500V	2 ~ 500V/24A	12	CE
	HEATER600-SMART-480V-US	2 ~ 480V/36A	18	QPS
	HEATER600-SMART-600V-US	2 ~ 600V/30A	18	QPS
HEATER600-SMART	HEATER600-SMART-400V	2 ~ 400V/45A	18	CE
	HEATER600-SMART-450V	2 ~ 450V/40A	18	CE
	HEATER600-SMART-500V	2 ~ 500V/36A	18	CE
	HEATER800-SMART-480V-US	2 ~ 480V/48A	24	QPS
	HEATER800-SMART-600V-US	2 ~ 600V/40A	24	QPS
HEATER800-SMART	HEATER800-SMART-400V	2 ~ 400V/60A	24	CE
	HEATER800-SMART-450V	2 ~ 450V/50A	24	CE
	HEATER800-SMART-500V	2 ~ 500V/48A	24	CE
	HEATER1600-SMART-480V-US	2 ~ 480V/80A	40	QPS
	HEATER1600-SMART-600V-US	2 ~ 600V/65A	40	QPS
HEATER1600-SMART	HEATER1600-SMART-400V	2 ~ 400V/100A	40	CE
	HEATER1600-SMART-450V	2 ~ 450V/80A	40	CE
	HEATER1600-SMART-500V	2 ~ 500V/80A	40	CE

# In comparison

## **HEATER-BASIC** and **HEATER-SMART**





HEATER-BASIC		HEATER-SMART
+	Temperature mode	+
+	Time mode	+
_	Time or temperature mode	+
	Temperature and speed mode	+
	Delta-T control	+
_	Log function	+



## Cross-industry solution







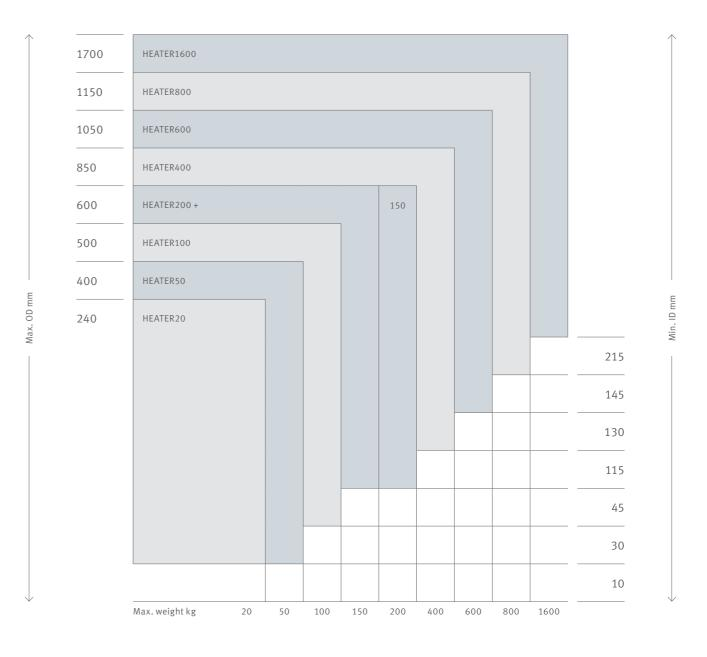








# Heating manager



Туре	Min. ID mm	Max. OD mm	Max. weight kg	Max. width mm
HEATER20	10	240	20	120
HEATER50	10	400	50	120
HEATER100	30	500	100	180
HEATER150	45	600	150	210
HEATER200	45	600	200	210
HEATER400	115	850	400	320
HEATER600	130	1050	600	400
HEATER800	145	1150	800	430
HEATER1600	215	1700	1600	710

# Scope of delivery and accessories

## **HEATER-BASIC** and **HEATER-SMART**

#### Included in the scope of delivery:


- Magnetic temperature sensor: (Magnetic temperature sensor, max. 240 °C)
- 1 piece for HEATER-BASIC models
- 2 pieces for HEATER-SMART models
- Heat protection gloves (up to 250 °C)
- Petroleum jelly (Can, 100 g): for lubrication of the contact surfaces to reduce wear and noise
- Test certificate
- User manual in English, German, Spanish, French, Dutch
  Other language versions:
  medias.schaeffler.de/en/thermal-tools/heater



Material description	Version	HEATER-BASIC and -SMART
HEATER.MPROBE-20-200	Coiled cable	HEATER20 to HEATER200
HEATER.MPROBE-400-800	Cable length 1100 mm	HEATER400 to HEATER800
HEATER.MPROBE-1600	Cable length 2000 mm	HEATER1600

## Yoke designs HEATER-BASIC and HEATER-SMART

Туре	SAP Description	min. Bore Diameter Workpiece	Dimension (L×W×H mm)	Yoke design	Scope of delivery	Optional
	HEATER50.YOKE-10	10	200 × 7 × 7	support yoke	x	
HEATER20- BASIC  HEATER50 BASIC + SMART	HEATER50.YOKE-15	15	200 × 10 × 10	support yoke	Х	
	HEATER50.YOKE-20	20	200 × 14 × 14	support yoke	X	
	HEATER50.YOKE-30	30	200 × 20 × 20	support yoke	X	
	HEATER50.YOKE-60	60	200 × 40 × 40	support yoke	X	
	HEATER50.YOKE-10	10	200 × 7 × 7	support yoke	x	
	HEATER50.YOKE-15	15	200 × 10 × 10	support yoke		X
	HEATER50.YOKE-20	20	200 × 14 × 14	support yoke	Х Х	
	HEATER50.YOKE-30	30	200 × 20 × 20	support yoke		X
	HEATER50.YOKE-60	60	200 × 40 × 40	support yoke		X
	HEATER50.YOKE-65	65	200 × 50 × 40	support yoke	х	
HEATER100 BASIC + SMART	HEATER100.YOKE-15	15	280 × 10 × 10	support yoke		х
	HEATER100.YOKE-20	20	280 × 14 × 14	support yoke		X
	HEATER100.YOKE-30	30	280 × 20 × 20	support yoke	X	
	HEATER100.YOKE-45	45	280 × 30 × 30	slewing yoke		X
	HEATER100.YOKE-60	60	280 × 40 × 40	slewing yoke		X
	HEATER100.YOKE-72	72	280 × 50 × 50	slewing yoke	X	
	HEATER100.YOKE-85	85	280 × 60 × 60	slewing yoke		







Туре	SAP Description	min. Bore Diameter Workpiece	Dimension (L × W × H mm)	Yoke design	Scope of delivery	Optional
	HEATER200.YOKE-15	15	350 × 10 × 10	support yoke		Х
	HEATER200.YOKE-20	20	350 × 14 × 14	support yoke		X
	HEATER200.YOKE-30	30	350 × 20 × 20	support yoke		Х
HEATER150 BASIC + SMART	HEATER200.YOKE-45	45	350 × 30 × 30	slewing yoke	Х Х	
and	HEATER200.YOKE-60	60	350 × 40 × 40	slewing yoke		Х
HEATER200 BASIC + SMART	HEATER200.YOKE-72	72	350 × 50 × 50	slewing yoke		Х
	HEATER200.YOKE-85	85	350 × 60 × 60	slewing yoke		Х
	HEATER200.YOKE-100	100	350 × 70 × 70	slewing yoke		X
	HEATER200.YOKE-110	110	350 × 70 × 80	slewing yoke	X	
HEATER400 BASIC + SMART	HEATER400.YOKE-30	30	20 × 20 × 500	slewing yoke		Х
	HEATER400.YOKE-45	45	30 × 30 × 500	slewing yoke		Х
	HEATER400.YOKE-60	60	40 × 40 × 500	slewing yoke		Х
	HEATER400.YOKE-85	85	60 × 60 × 500	slewing yoke		X
	HEATER400.YOKE-115	115	80 × 80 × 500	slewing yoke	Х Х	
HEATER600 BASIC + SMART	HEATER600.YOKE-60	60	40 × 40 × 600	slewing yoke		Х
	HEATER600.YOKE-85	85	60 × 60 × 600	slewing yoke		X
	HEATER600.YOKE-115	115	80 × 80 × 600	slewing yoke		X
	HEATER600.YOKE-130	130	90 × 90 × 600	slewing yoke	Х Х	
HEATER800 BASIC + SMART	HEATER800.YOKE-60	60	40 × 40 × 725	vertical yoke		Х
	HEATER800.YOKE-72	72	50 × 50 × 725	vertical yoke		X
	HEATER800.YOKE-85	85	60 × 60 × 725	vertical yoke		X
	HEATER800.YOKE-115	115	80 × 80 × 725	vertical yoke		Х
	HEATER800.YOKE-145	145	100 × 100 × 725	vertical yoke	Х Х	
HEATER1600 BASIC + SMART	HEATER1600.YOKE-85	85	60 × 60 × 1220	vertical yoke		Х
	HEATER1600.YOKE-115	115	80 × 80 × 1140	vertical yoke		Х
	HEATER1600.YOKE-145	145	100 × 100 × 1140	vertical yoke		X
	HEATER1600.YOKE-215	215	150 × 150 × 1140	vertical yoke	Х Х	

#### Schaeffler Technologies AG & Co. KG

Industriestraße 1 – 3 91074 Herzogenaurach www.schaeffler.de/heater Germany industrial-services@schaeffler.com Telefon +49 2407 9149-66

Every care has been taken to ensure the correctness of the information contained in this publication but no liability can be accepted for any errors or omissions. We reserve the right to make technical changes.

© Schaeffler Technologies AG & Co. KG Issued: 2022, June
This publication or parts thereof may not be reproduced without our permission.